Registry Statistics - 2011

Greek Orthodox Archdiocese of America

Registry Statistics: January 1st - December 31st, 2011

	BAPTISMS	CHRIS-MATIONS	MARRIAGES			DIVORCES			FUNERALS
			Greek Orthodox	Inter-Christian	Total	Greek Orthodox	Inter-Christian	Total	
Archdiocesan District	1,270	87	263	239	502	46	26	72	799
Metropolis of Atlanta	643	138	139	186	325	32	20	52	176
Metropolis of Boston	595	90	91	170	261	14	17	31	618
Metropolis of Chicago	923	89	171	234	405	36	34	70	413
Metropolis of Denver	365	109	72	93	165	27	9	36	179
Metropolis of Detroit	421	75	68	114	182	17	29	46	348
Metropolis of New Jersey	950	103	121	209	330	36	31	67	583
Metropolis of Pittsburgh	386	75	93	96	189	15	19	34	285
Metropolis of San Francisco	736	148	111	198	309	19	29	48	443
TOTALS	**6,289**	**914**	**1,129**	**1,539**	**2,668**	**242**	**214**	**456**	**3,844**

Greek Orthodox Archdiocese of America

Greek Orthodox Archdiocese of America
District/Metropolis 2011 Registry Statistics by Percentage

	Baptisms	% of Totals	Chrismations	% of Totals	Orth./Orth. Weddings	% of Wedding Total for Distr/Metropolis	Inter-Christian Weddings	Total	District/Metropolis % of Arch. Weddings
Arch. District	1,270	20.19%	87	9.52%	263	52.39%	239	502	18.82%
Atlanta	643	10.22%	138	15.10%	139	42.77%	186	325	12.18%
Boston	595	9.46%	90	9.85%	91	34.87%	170	261	9.78%
Chicago	923	14.68%	89	9.74%	171	42.22%	234	405	15.18%
Denver	365	5.80%	109	11.93%	72	43.64%	93	165	6.18%
Detroit	421	6.69%	75	8.21%	68	37.36%	114	182	6.82%
New Jersey	950	15.11%	103	11.27%	121	36.67%	209	330	12.37%
Pittsburgh	386	6.14%	75	8.21%	93	49.21%	96	189	7.08%
San Francisco	736	11.70%	148	16.19%	111	35.92%	198	309	11.58%
Totals	**6,289**	**100%**	**914**	**100%**	**1,129**	**42.32%**	**1,539**	**2,668**	**100%**

	Orth./Orth. Divorces	Inter-Christian Div.	Total	% of Totals	Funerals	% of Totals
Arch. District	46	26	72	15.79%	799	20.79%
Atlanta	32	20	52	11.40%	176	4.58%
Boston	14	17	31	6.80%	618	16.08%
Chicago	36	34	70	15.35%	413	10.74%
Denver	27	9	36	7.89%	179	4.66%
Detroit	17	29	46	10.09%	348	9.05%
New Jersey	36	31	67	14.69%	583	15.17%
Pittsburgh	15	19	34	7.46%	285	7.41%
San Francisco	19	29	48	10.53%	443	11.52%
Totals	**242**	**214**	**456**	**100%**	**3,844**	**100%**

REGISTRY STATISTICS OF THE GREEK ORTHODOX ARCHDIOCESE OF AMERICA 1987 - 2011

YEAR	BAPTISMS	CHRIS-MATIONS	MARRIAGES		DIVORCES		FUNERALS
			BETWEEN ORTHODOX	*INTER-CHRISTIAN*	*BETWEEN ORTHODOX*	*INTER-CHRISTIAN*	
1987	8,472	796	1,850	3,673	382	332	3,036
1988	7,854	720	2,001	3,710	362	357	3,371
1989	8,799	978	2,144	3,904	389	384	3,911
1990	9,350	1,079	2,187	3,769	402	338	4,308
1991	9,142	1,072	2,191	3,520	409	331	4,090
1992	9,204	1,055	1,922	3,530	347	417	3,972
1993	9,427	1,209	2,032	3,429	354	395	4,041
1994	9,232	1,186	2,094	3,137	345	379	4,151
1995	9,172	1,127	2,045	3,575	364	358	4,223
1996	7,155	939	1,267	2,588	282	372	3,313
1997	7,394	974	1,400	2,499	288	361	3,601
1998	7,203	966	1,448	2,477	339	336	3,445
1999	7,438	995	1,497	2,542	278	349	3,620
2000	7,300	1,010	1,411	2,416	267	324	3,829
2001	7,132	1,117	1,298	2,341	287	313	3,668
2002	6,894	1,116	1,521	2,267	298	395	3,615
2003	7,083	1,111	1,526	2,198	281	373	3,692
2004	7,048	1,135	1,354	2,112	269	291	3,644
2005	6,744	1,052	1,387	2,102	263	277	3,318
2006	6,635	915	1,406	1,868	245	258	3,670
2007	6,669	931	1,253	1,839	256	257	3,412
2008	6,761	985	1,165	1,657	236	277	3,972
2009	6,496	946	1,138	1,606	221	273	3,937
2010	6,366	947	1,078	1,631	217	220	3,900
2011	6,289	914	1,129	1,539	242	214	3,844
			39,744	**65,929**	**7,623**	**8,181**	
			Total Marriages		**Total Divorces**		
TOTALS	**191,259**	**25,275**	**105,673**		**15,804**		**93,583**

*** In 1996, the Greek Orthodox Archdiocese of North and South America became the Archdiocese of America. As a result, statistics from Canada, Central America and South America were no longer included in Registry tabulations.*

Wedding Comparisons 1963 - 2011

Greek Orthodox Archdiocese of America

Year	Orthodox/Orthodox	Inter-Christian	Total	% Orthodox/Orthodox
1963	2,890	1,135	4,025	**71.80%**
1964	2,885	1,190	4,075	**70.80%**
1965	3,124	1,259	4,383	**71.28%**
1966	2,788	1,405	4,193	**66.49%**
1967	2,245	2,145	4,390	**51.14%**
1968	2,245	2,145	4,390	**51.14%**
1969	3,745	1,755	5,500	**68.09%**
1970	2,633	1,743	4,376	**60.17%**
1971	2,802	2,388	5,190	**53.99%**
1972	3,253	2,401	5,654	**57.53%**
1973	2,633	2,476	5,109	**51.54%**
1974	2,638	2,541	5,179	**50.94%**
1975	2,910	2,568	5,478	**53.12%**
1976	2,537	2,201	4,738	**53.55%**
1977	2,521	2,438	4,959	**50.84%**
1978	2,295	2,445	4,740	**48.42%**
1979	2,512	2,412	4,924	**51.02%**
1980	2,009	2,660	4,669	**43.03%**
1981	1,781	3,104	4,885	**36.46%**
1982	1,936	3,175	5,111	**37.88%**
1983	1,960	3,287	5,247	**37.35%**
1984	1,821	3,322	5,143	**35.41%**
1985	2,200	3,387	5,587	**39.38%**
1986	1,900	3,253	5,153	**36.87%**
1987	1,850	3,673	5,523	**33.50%**
1988	2,001	3,710	5,711	**35.04%**
1989	2,144	3,904	6,048	**35.45%**
1990	2,187	3,769	5,956	**36.72%**
1991	2,191	3,520	5,711	**38.36%**
1992	1,922	3,530	5,452	**35.25%**
1993	2,032	3,429	5,461	**37.21%**
1994	2,094	3,137	5,231	**40.03%**
1995	2,045	3,575	5,620	**36.39%**
1996	1,267	2,588	3,855	**32.87%**
1997	1,400	2,499	3,899	**35.91%**
1998	1,448	2,477	3,925	**36.89%**
1999	1,497	2,542	4,039	**37.06%**
2000	1,411	2,416	3,827	**36.87%**
2001	1,298	2,341	3,639	**35.67%**
2002	1,521	2,267	3,788	**40.15%**
2003	1,526	2,198	3,724	**40.98%**
2004	1,354	2,112	3,466	**39.07%**
2005	1,387	2,102	3,489	**39.75%**
2006	1,406	1,868	3,274	**42.94%**
2007	1,253	1,839	3,092	**40.52%**
2008	1,165	1,657	2,822	**41.28%**
2009	1,138	1,606	2,744	**41.47%**
2010	1,078	1,631	2,709	**39.79%**
2011	1,129	1,539	2,668	**42.32%**
Totals	**100,007**	**122,764**	**222,771**	**44.89%**

In 1996, the Greek Orthodox Archdiocese of North and South America became the Archdiocese of America. As a result, statistics from Canada, Central America and South America were no longer included in Registry tabulations.

Baptisms 1987 - 2011

Greek Orthodox Archdiocese of America

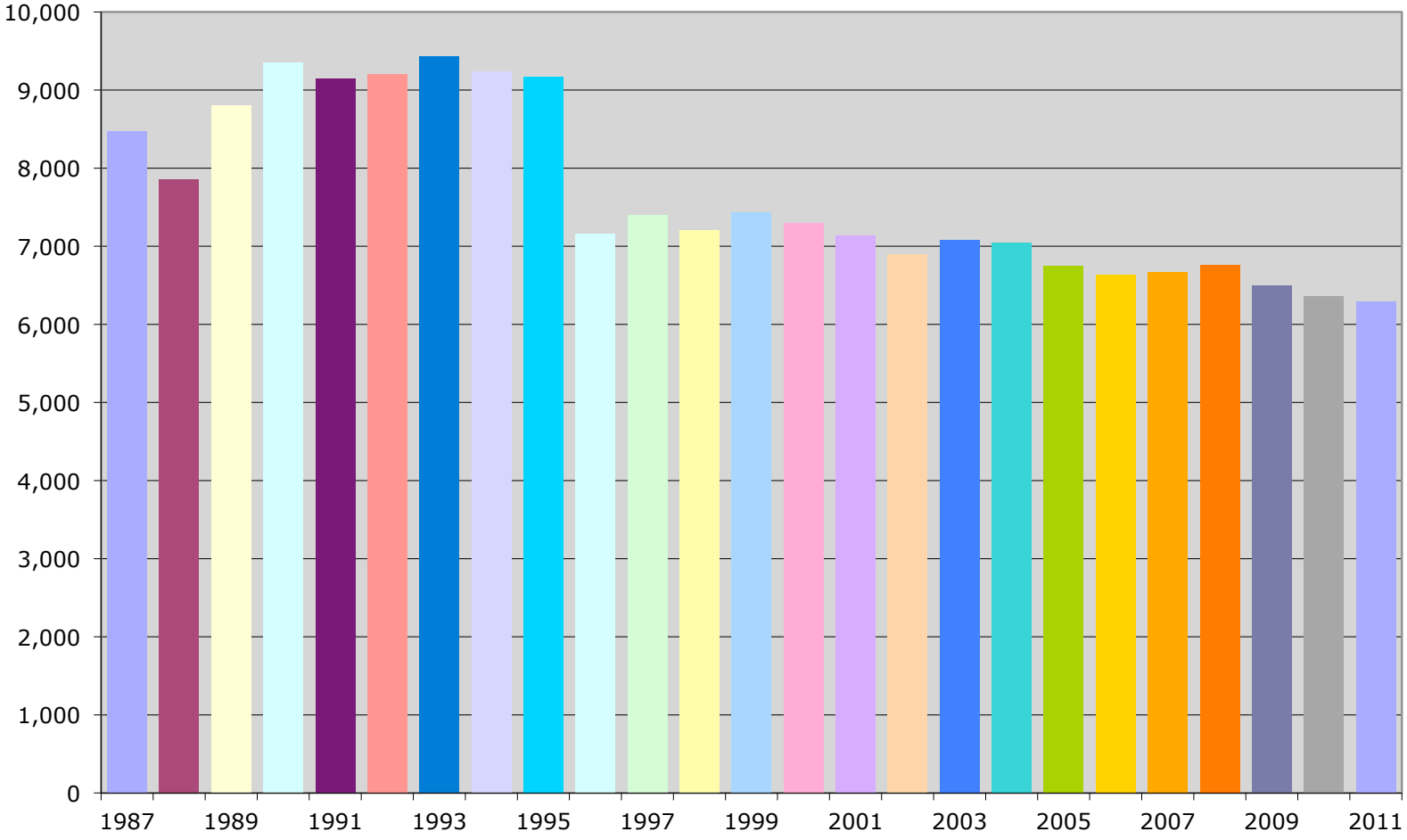

Since 1996, statistics from Canada, Central America and South America were no longer included in Registry tabulations.

Chrismations 1987 - 2011

Greek Orthodox Archdiocese of America

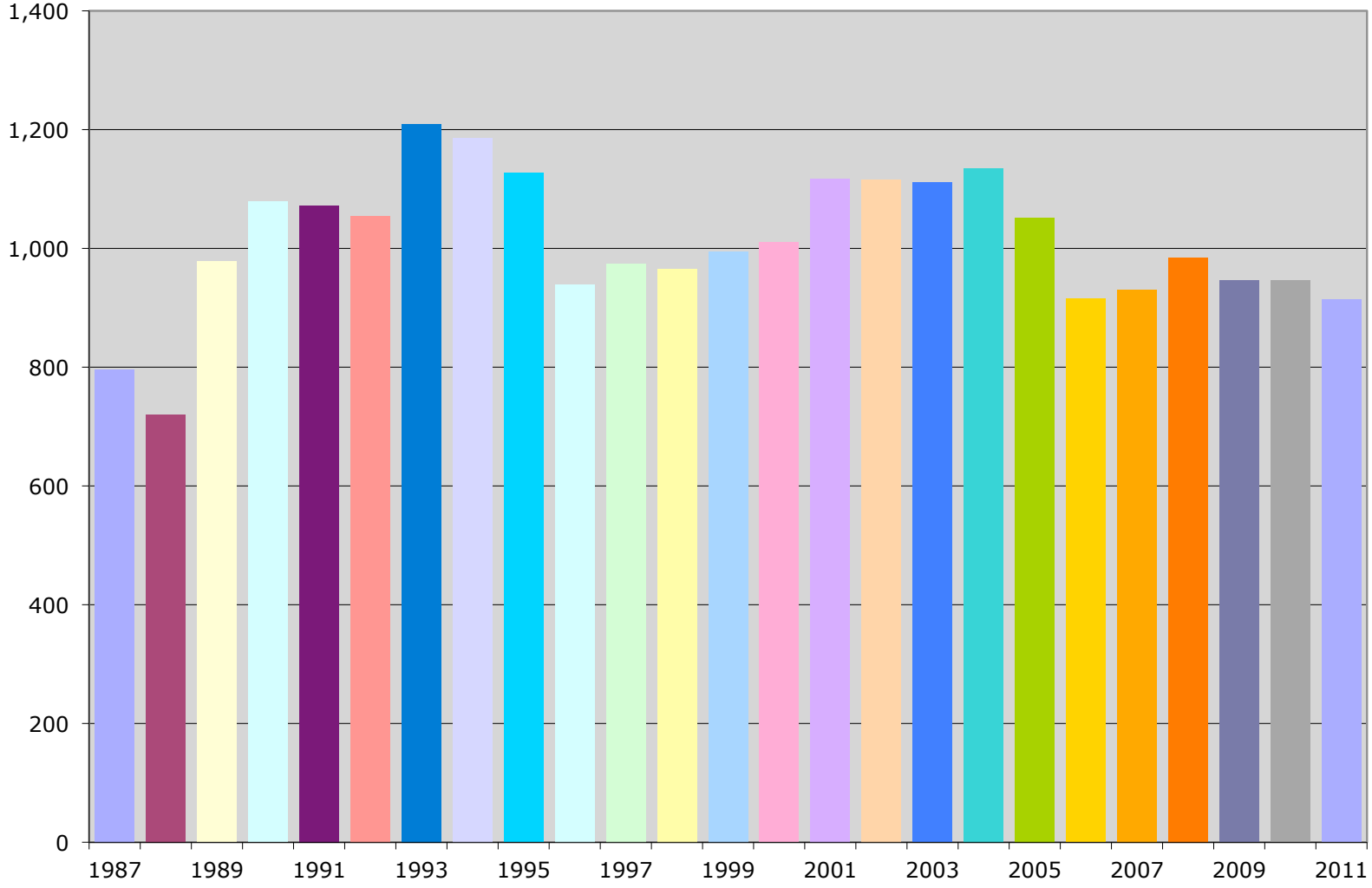

Since 1996, statistics from Canada, Central America and South America were no longer included in Registry tabulations.

Weddings 1970 - 2011

Greek Orthodox Archdiocese of America

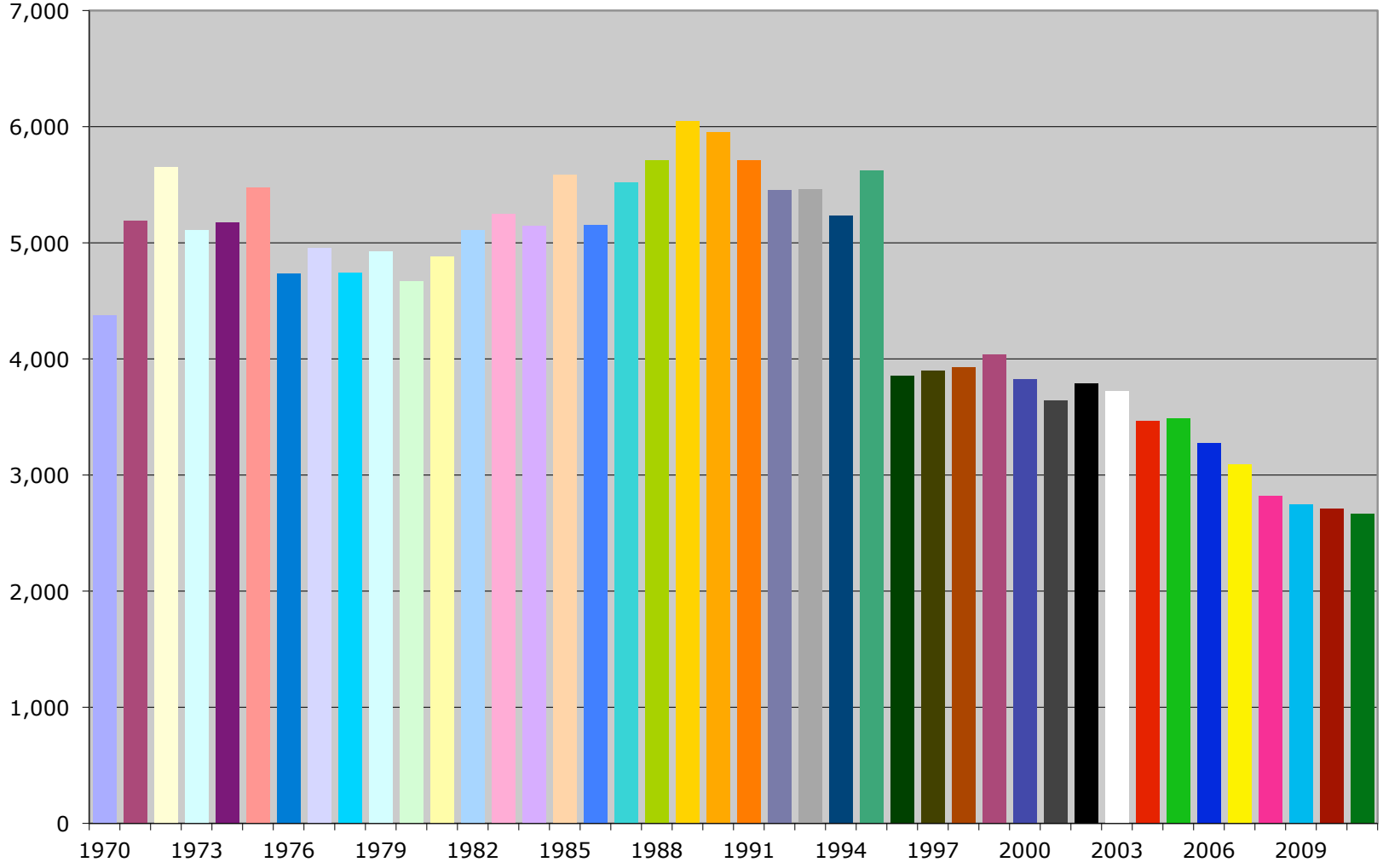

Since 1996, statistics from Canada, Central America and South America were no longer included in Registry tabulations.

Funerals 1987 - 2011

Greek Orthodox Archdiocese of America

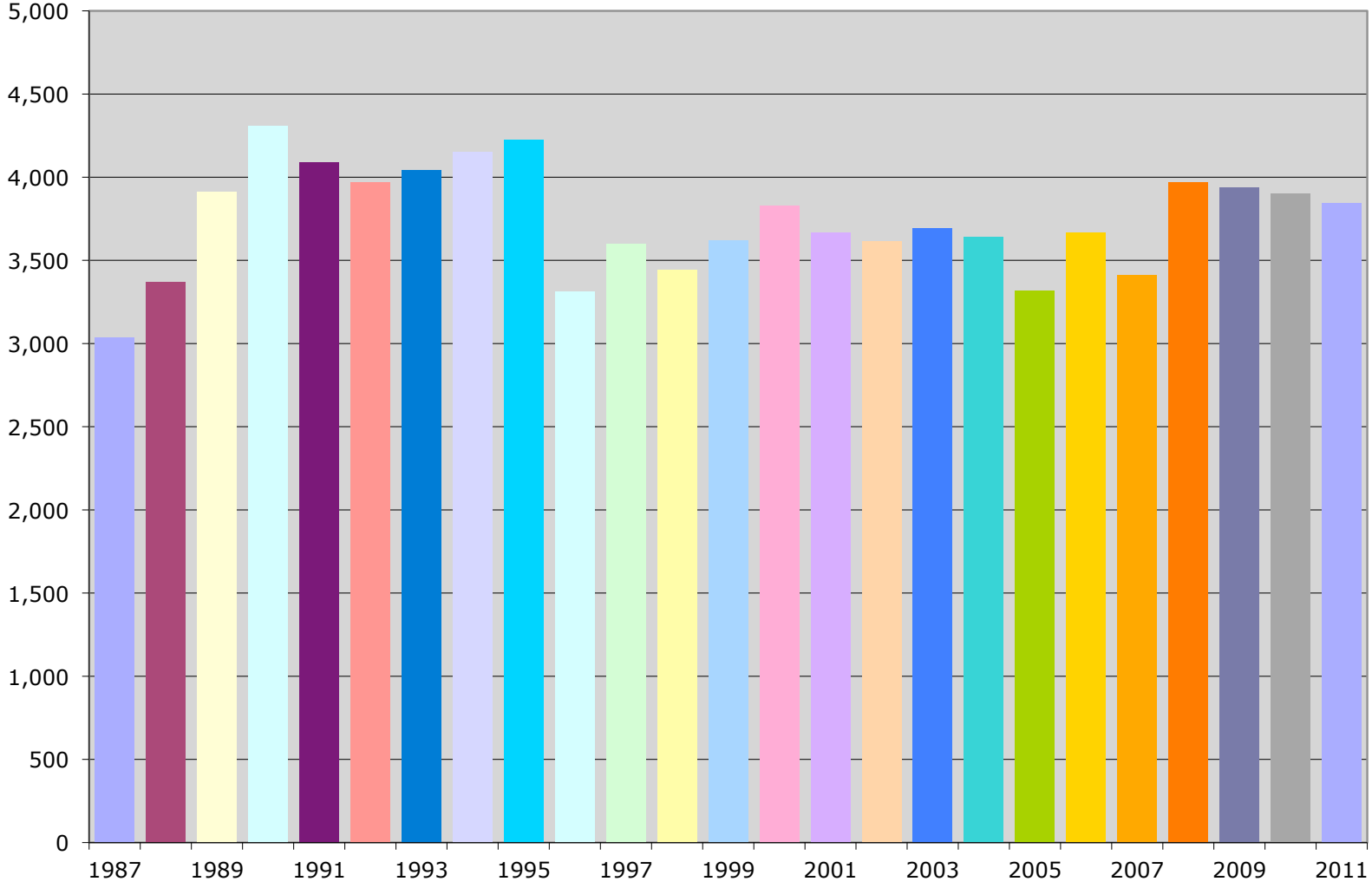

Since 1996, statistics from Canada, Central America and South America were no longer included in Registry tabulations.